


# The Christchurch Recovery Planning - Implementation

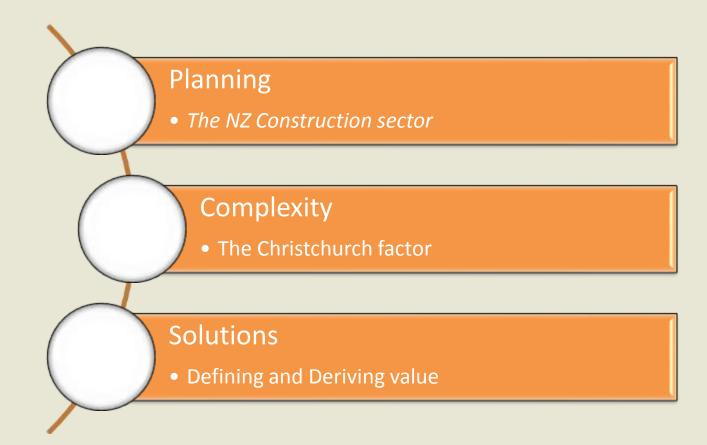


#### THE BEGINNING






#### OVERVIEW





#### DISASTER RECOVERY





### IMPLEMENTATION

Attracting affordable funding


Planning aligned with strategy Capturing and integrate data, information and knowledge Performance of the construction sector and its supply chain



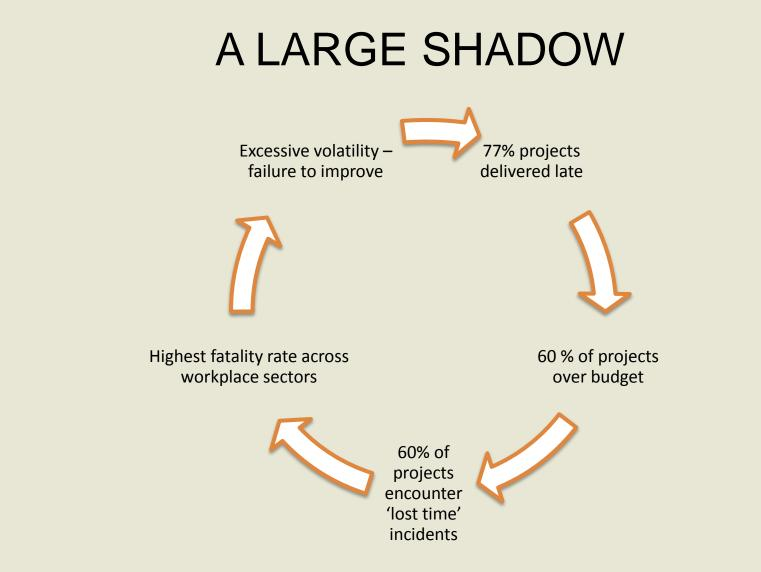
# THE 'SHADOW' OF IMPLEMENTATION

"Between the idea and the reality.... between the conception and the creation..... falls the shadow."

> T.S. Eliot The Hollow Men

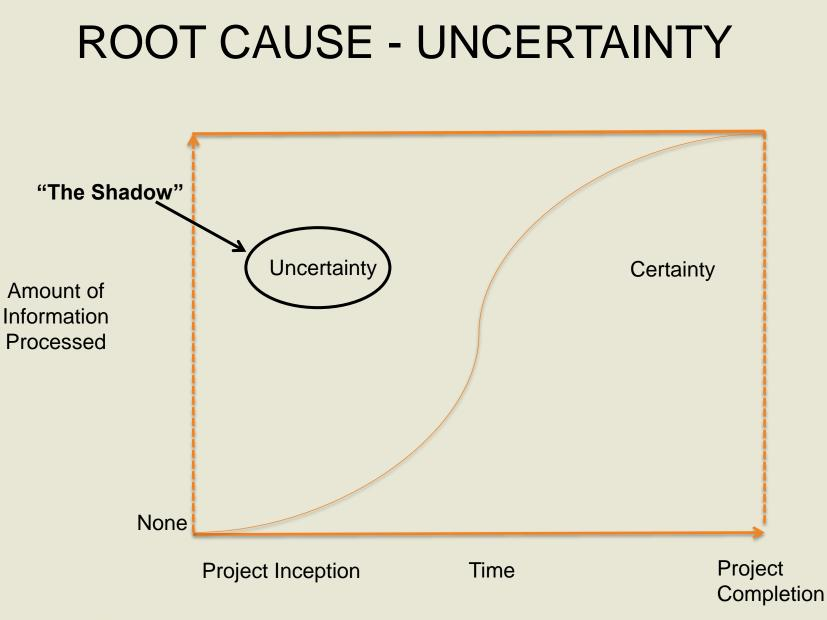






Construction in the New Zealand economy, Report to the Construction Strategy Group – PWC October 2011;New Zealand Construction Industry Vision 2025, Initial Research Report– Constructing Excellence in New Zealand – June 2008; Construction Sector Action Plan 2010 – 2013. Department of Labour







# THE SHADOW COMPOUNDED

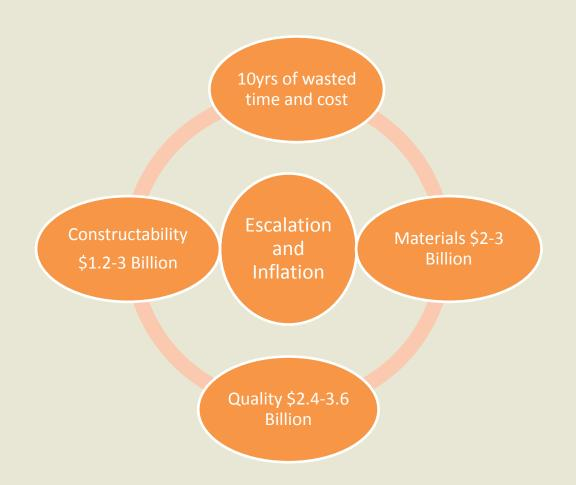
#### The Christchurch rebuild \$30bn over a 20 year period?





Application of the New Production Philosophy to Construction – 1992 Koskela, Stanford University

# THE RESULT




Application of the New Production Philosophy to Construction – 1992 Koskela, Stanford University



### DOES THIS MATTER?



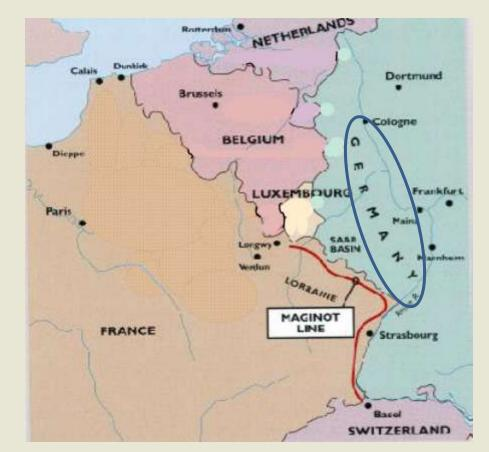




### BAU = ASSUMPTIONS = FAILURE

Maginot Line – built to defend France from threat of German invasion prior to World War II.

**Assumed** a direct assault along the German/French boundary.





### BAU DOESN'T ADAPT TO CHANGES

On May 10 1940, Germany bypassed the Maginot Line via Luxembourg and Belgium to attack France





# WE KEEP MAKING SAME MISTAKES

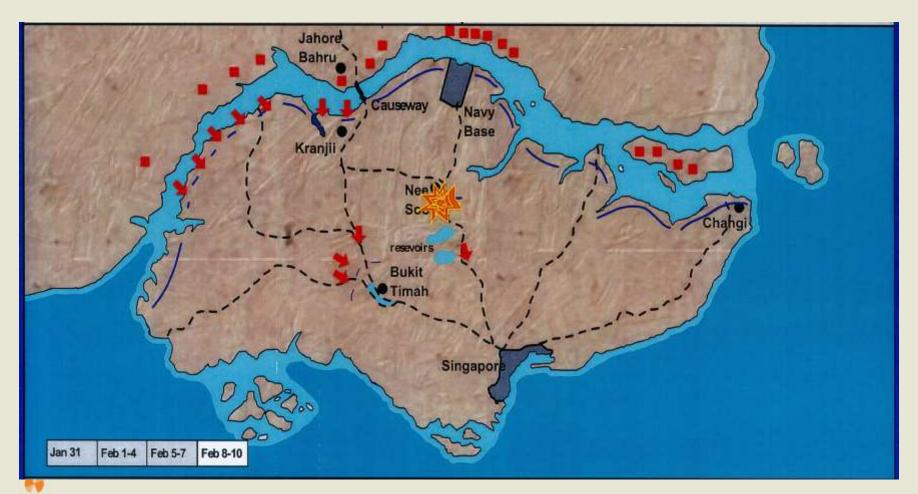
Singapore – December 1941 – the cornerstone of the British Empire in Southeast Asia



Aware of Japanese threat – Singapore built strong fortifications along southern coast to protect island from attack from sea. **Assumed** attack through the Malay Jungle impossible



# AVOID ASSUMPTIONS – MAKE INFORMED DECISIONS





# THE PLAYERS

PUBLIC GROUPS CERA, CDU, ECAN, CCC, NZTA Cabinet, DBH, Royal Commission, Selwyn/Waimakiriri, Nagai Tahu, EQC, CCDU & Other Government Departments

CONSTRUCTION & SUPPLY CHAIN

Contractors, Architects, Transport Logistics, MEP, Concrete/Steel/Timber Industries, HR, Geotech Assessments, Engineers & Specialist Equipment.

#### **PRIVATE GROUPS**

Private land owners, CBLG, Residents & Res. Groups, Recover Canterbury, CDHB, Chamber of Commerce, Main industries, Manufacturing, CCBA & Developers.

#### **INSURANCE / FINANCIERS**

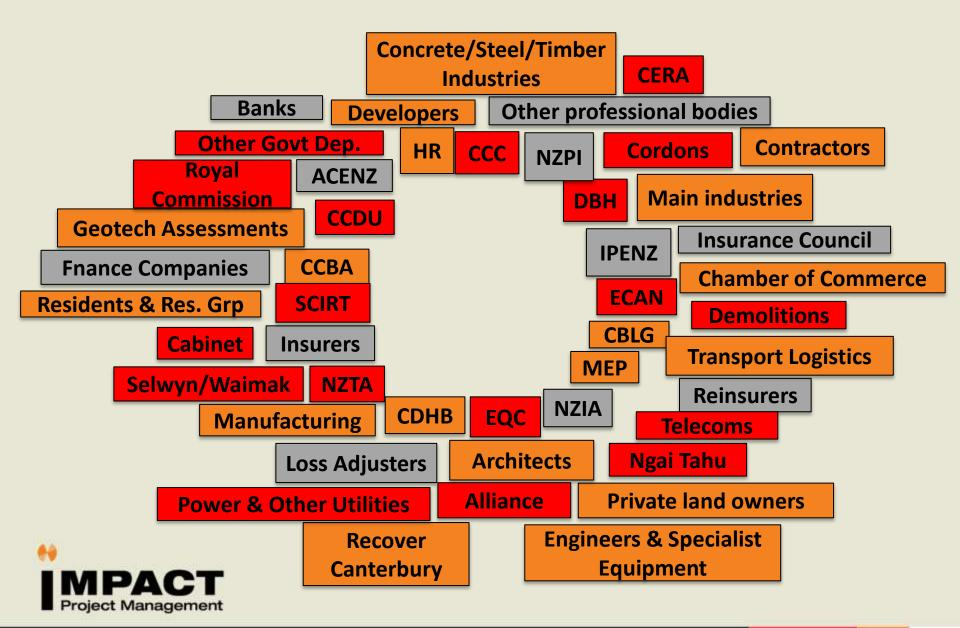
Reinsurers, Insurance Council, Finance Companies, Banks, Insurers, Loss Adjusters.

#### **PROFESSIONAL GROUPS**


ACENZ, NZIA, NZPI, IPENZ & Other professional bodies. UTILITIES/ INFRUSTRUCTURE GROUPS Demolitions, SCIRT, Cordons, Alliance, Telecoms, Power & Other Utilities.



### CHRISTCHURCH REBUILD - COMPLEX



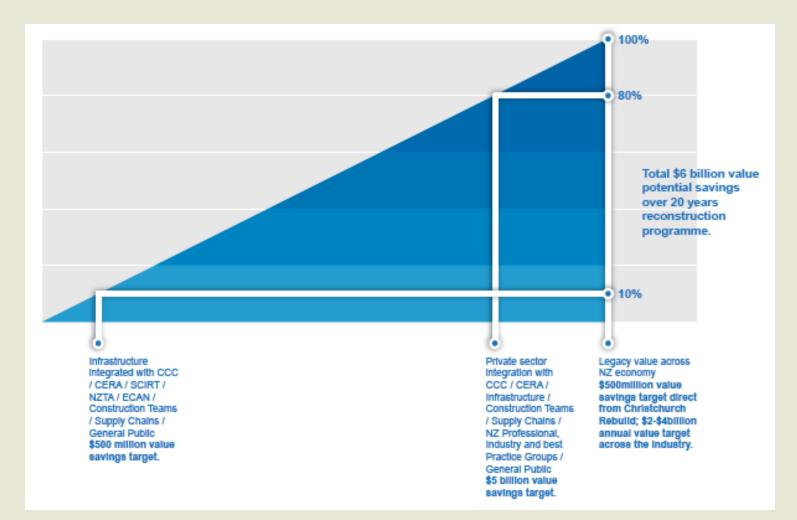
# INTEGRATE, COMMUNICATE, FORECAST



# "If I can visualize it, I can understand it." Albert Einstein



#### VALUE REALISATION





FOOTER STYLE

# CHRISTCHURCH SOLUTIONS

Safety logistics as the city operates a vast construction programme at the same time is open to general public

Ensuring construction works are undertaken efficiently, effectively and collaboratively to create value to clients, investors, the construction and supply chain industries and legacy benefits for the New Zealand economy

The above – coupled with a balanced commercial approach will allow the visions espoused in the recovery plans to be realised.

